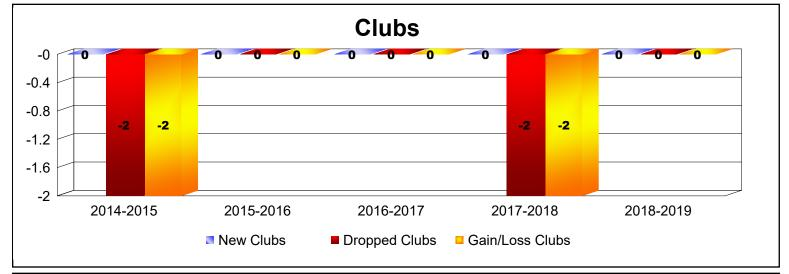
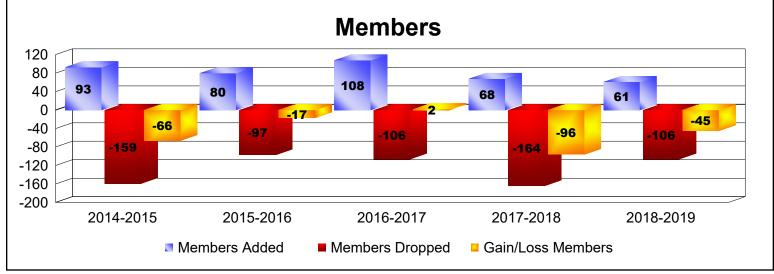
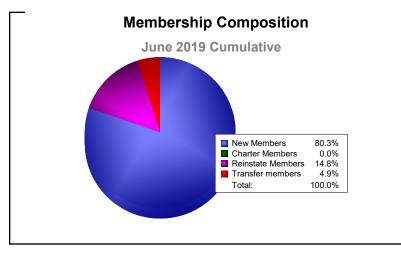
District 1 H

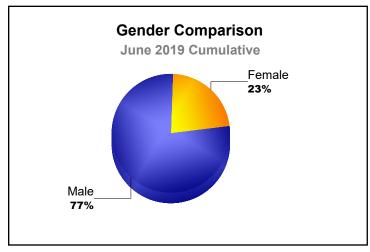
As of June 2019 Cumulative

Year	New Clubs	Dropped Clubs	Gain/ Loss Clubs	New Members	Charter Members	Reinstate Members	Transfer Members	Total Member Added	Total Members Dropped	Gain/ Loss Members
2014-2015	0	-2	-2	79	0	10	4	93	-159	-66
2015-2016	0	0	0	73	0	7	0	80	-97	-17
2016-2017	0	0	0	101	0	2	5	108	-106	2
2017-2018	0	-2	-2	52	1	12	3	68	-164	-96
2018-2019	0	0	0	49	0	9	3	61	-106	-45
Average	0	-1	-1	71	0	8	3	82	-126	-44









MBR0065 Page 1 of 1 10/23/2019 1:29:16PM